



Barrier-Free® Exam Tables address the needs of patients and staff.

The Right Thing to Do-For Your Patients and For Your Practice

The days of limited exam rooms for disabled patients are gone. Ritter 222 and 223 examination tables are designed to lower to just 18 inches from the floor to reduce the risk of injury from lifting patients. This feature provides your staff with the ease of use and accessibility they need to promote increased efficiency and an overall increase in patient throughput.

Designed in Collaboration with Experts-You

You've been asking us for a truly accessible table. We've taken your advice and done one better: we asked disability experts and disability advocacy groups to offer their opinion, too. Developed in conjunction with these experts, Ritter Barrier-Free* exam tables—the only tables of their kind—were designed to reduce the likelihood of distress and injury to patients who might have difficulty moving on and off an industry standard box-style exam table. (The 222 features a manual gas spring-assist back and the 223 back section is fully powered.)

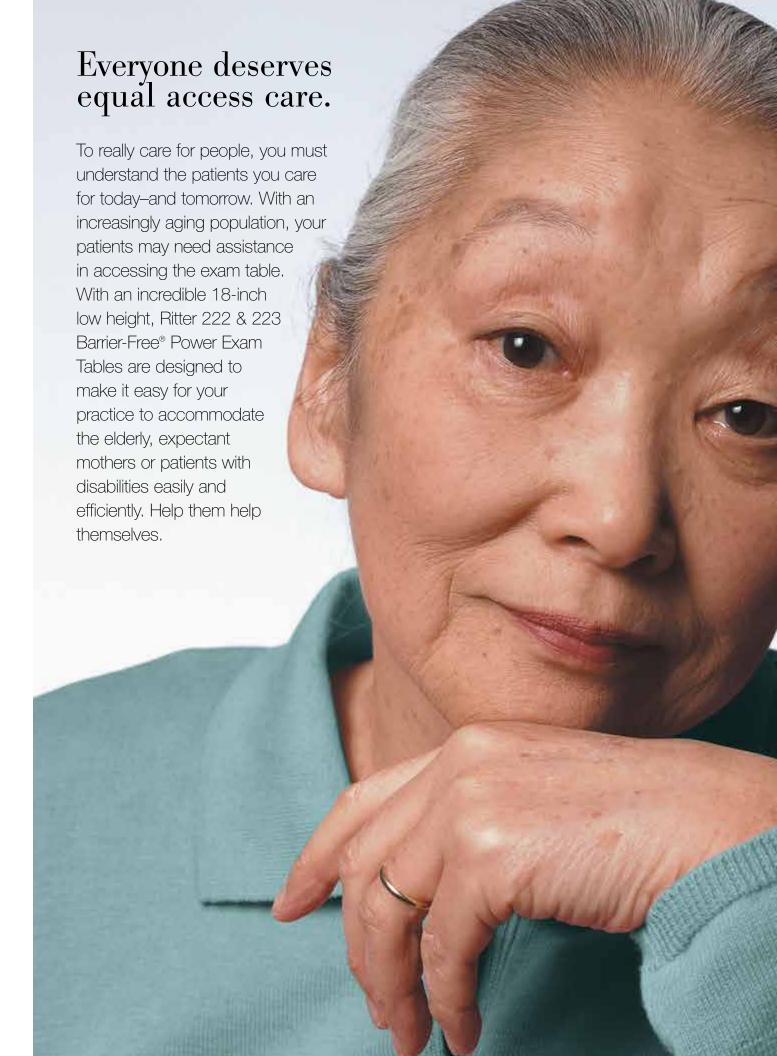
The New Industry Standard

Box-style exam tables have been the industry standard in exam rooms for over 50 years; however, they are inaccessible, uncomfortable and inefficient. The choice is clear... Ritter Barrier-Free* exam tables were designed to be the new industry standard with powered height and features that are functional and efficient. So, why settle for anything less in your practice? Ritter 222 & 223 Barrier-Free* Power Examination Tables are everything you could ask for, at a price you can afford.



The Ritter 222 & 223 are designed to allow patients to feel more stable and relaxed while they're waiting or during their consultation as their feet rest comfortably on the floor.

Box tables, even with the step pulled out, suspend patients feet, resulting in an uncomfortable, unstable situation.



222 & 223 Barrier-Free Tables



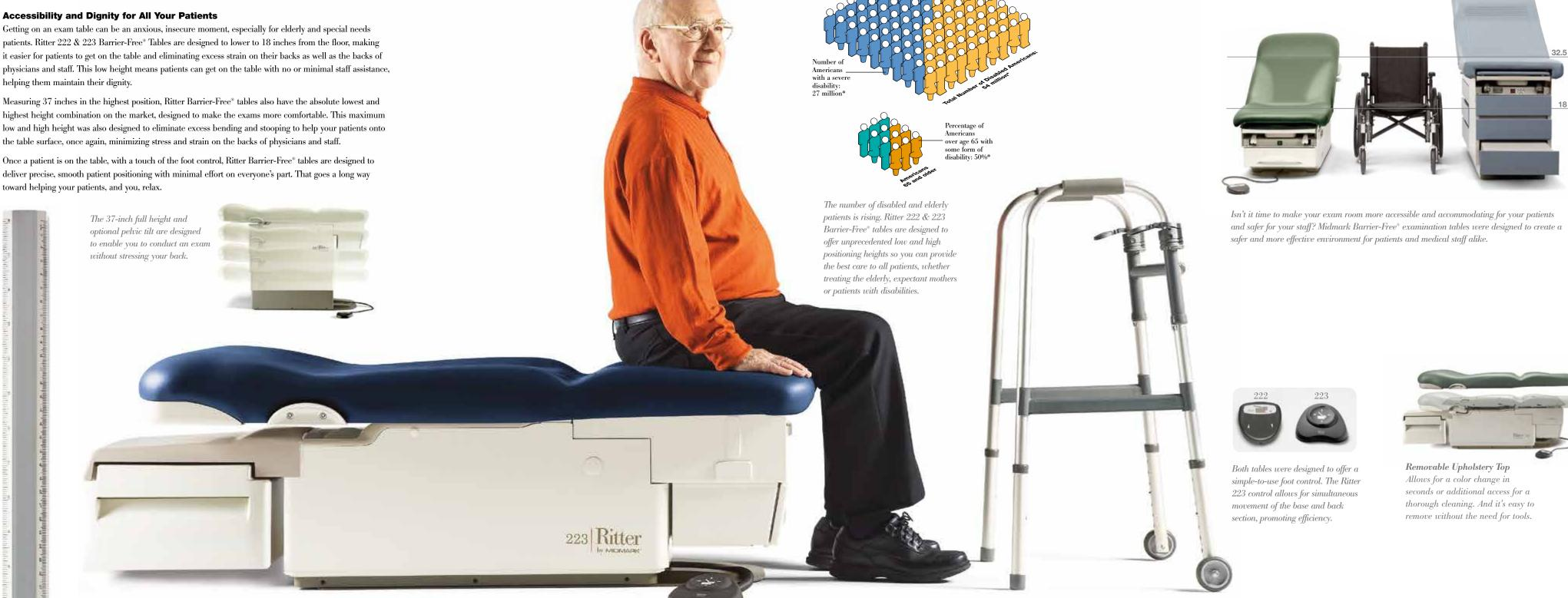
Accessibility and Dignity for All Your Patients

Getting on an exam table can be an anxious, insecure moment, especially for elderly and special needs patients. Ritter 222 & 223 Barrier-Free* Tables are designed to lower to 18 inches from the floor, making it easier for patients to get on the table and eliminating excess strain on their backs as well as the backs of physicians and staff. This low height means patients can get on the table with no or minimal staff assistance, helping them maintain their dignity.

Measuring 37 inches in the highest position, Ritter Barrier-Free® tables also have the absolute lowest and highest height combination on the market, designed to make the exams more comfortable. This maximum low and high height was also designed to eliminate excess bending and stooping to help your patients onto the table surface, once again, minimizing stress and strain on the backs of physicians and staff.

deliver precise, smooth patient positioning with minimal effort on everyone's part. That goes a long way toward helping your patients, and you, relax.

The Ritter 222 & 223 are designed with you, your patients and staff in mind. Their 18-inch low height helps the patient move onto and off the table faster, easier and safer.



Accessories that add convenience




Offers patients a ontinuous gripping surface for entering and exiting the exam table, esigned to reduce injury.



Flat Upholstery Provides an excellent vorking surface for exams



Adjustable Arm System Designed to offer patients a table platform in accessing he table and sense of ecurity during positioning. rms rotate and lock into one of three positions and are easily removable.



Urology Drain Pan Urology drain pan with hose is ideal for procedures requiring fluid and debris remova

Supply Storage

Midmark Barrier-Free

tables provide storage

for up to four paper

sistant rear storage

drawer provides ample

oom for bulky supplies.

IOvitals® Table Mount

nount for the Midmark

IQvitals® vital signs

device, designed to fit

rolls. The Supply



esigned to offer patients a table platform for accessing he table and a sense of curity during positioning





Articulating Knee Crutches 4 more ergonomic and comfortable option compared o standard stirrups. The ball oint design offers ultimate exibility in patient positioning. Available in a non-articulating



Removable Upholstery Top

Allows for a color change in

seconds or additional access for a

thorough cleaning. And it's easy to

remove without the need for tools.

PC Work Shelf Provides an adjustable height workspace for a ablet PC, portfolio or





Ritter 253 LED Exam Light Designed to be the perfect complement to any exam room, the 253 is designed with features high intensity light and an adjustable focal spot. Available in table mount and mobile options.

Ritter 222 & 223

S P E C I F I C A T I O N S



Ritter 223 Barrier-Free® Power Examination Table

The Ritter 222 & 223 Exam Assistant® drawer system provides an area to store basic pelvic and examination supplies at your fingertips. Its unique fold-down front can also turn into a work shelf for exam assistance, designed to make the exam easier and more efficient for you.

Features

With unprecedented low and high positioning heights, the Ritter 222 has a gas springassisted back section with an easy access modifies backrest mechanism while the Ritter 223 has a power back system. Both have built-in pillows, hideaway stirrups that lock in one of four lateral positions, foot extension shelves to expand the table length, paper roll holders hidden under the headrest, storage for four 21"x 3.5" diameter paper rolls, polystyrene treatment pans, foot control, Exam Assistant® and leveling feet.

Specifications

Length with footrest extended: Soft touch upholstery 74" (188 cm)

Seamless upholstery: 76" (193 cm)

Height:

Minimum 18" (45.7 cm) Maximum 37" (94.0 cm)

Patient weight capacity: 400 lb (181.4 kg)

Paper roll holder (hidden): Holds 21" x 3.5" paper rolls (53.3 cm x 8.9 cm)

Electrical receptacle: (115 VAC, 5 Amps Max.) Duplex, hospital grade, electrical receptacle on left side

Pelvic tilt (7 degrees)

Drawer heater (35 watt)

Stirrups are standard

Options

Seamless upholstery top: 28.5" W x 59.5" L $(72.4~\mathrm{cm}~\mathrm{x}~151.1~\mathrm{cm})$

Soft touch upholstery top: $28.5"~W~x~56.25"~L \end{tabular} \begin{tabular}{ll} (72.4~cm~x~142.9~cm) \end{tabular}$

Flat upholstery: Stitched, without pillow 28.5" W x 56.25" L (72.4 cm x 142.9 cm)

Accessories

Rear storage pod (includes removable divider):
17.8" x 7.0" x 9.8" high
(45.2 x 17.8 x 24.8 cm high)

Patient support rails

Adjustable arm system (right and left side arms included)

Knee crutches - articulating and fixed

Urology pan

Stainless steel pan

Assist handles

Hand control (223 only)

PC work surface

Supply assistant storage unit

Ritter 253 LED Exam Light

Electrical - Ritter 222

115 VAC, 50/60 Hz, 11 Amps (with heater & receptacle -016) 230 VAC, 50/60 Hz, 2.75 Amps (basic unit -017, excludes receptacle)

Electrical - Ritter 223

115 VAC, 50/60 Hz, 12.5 Amps (with heater & receptacle -016)

Safety Standards

UL 60601-1 CAN/CSA No. 601.1-M90

Ritter Upholstery Colors:

Navy-231

Dusty Blue-233

Moss-230

Clay-234

Pebble Grey-216

Shadow-232

Perfect Plum-229

Black-312

CARB 93120.2 Phase 2 Compliant

Midmark is an ISO 13485 and ISO 9001 Certified Company.

For more information or a demonstration, contact your Midmark Dealer or Midmark Corporation, Versailles, Ohio. Call: 1-800-MIDMARK Fax: 1-800-365-8631 midmark.com



© Midmark Corporation 2002 Midmark Corporation, Dayton, OH. Products subject to improvement changes without notice. Litho in U.S.A. 007-0344-00 Rev. L1 (5/17)